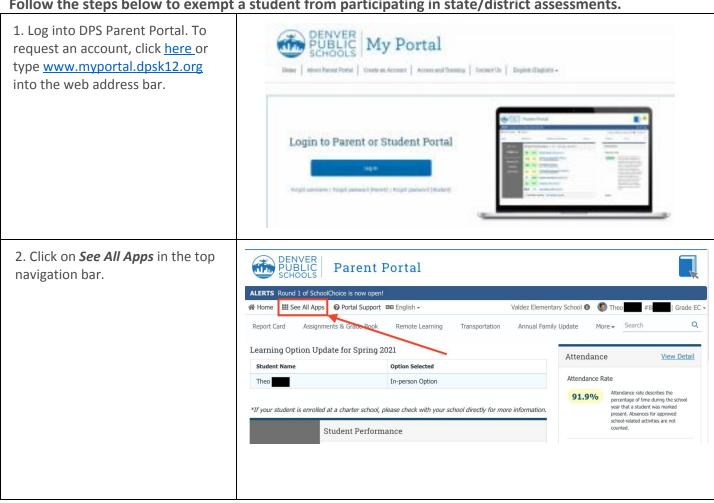


## **Assessment Participation Exemption Request Quick Reference Guide – Parent Edition**

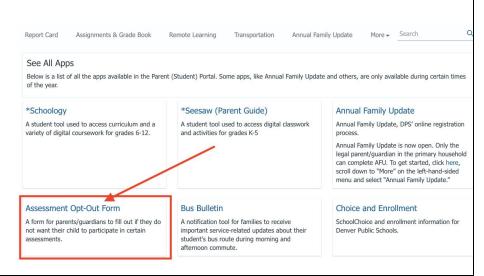
## Accessing the Assessment Participation Exemption Request form from the Parent Portal

This guide will show you how to excuse a student from participating in state/district assessments.  $\Box$ Caution: Only the student's legal parent/guardian is authorized to excuse their child/children from participating in state/district assessments.

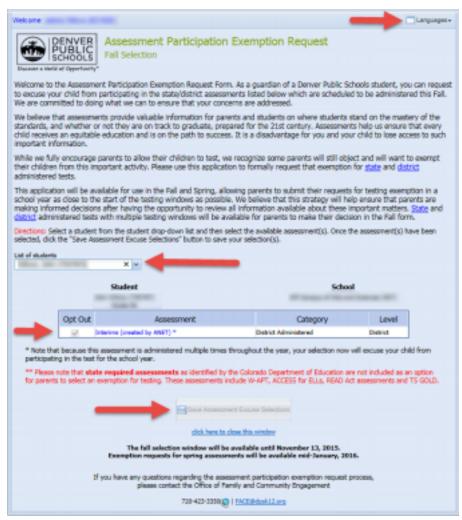
Follow the steps below to exempt a student from participating in state/district assessments.



3. Click on *Assessment Opt-Out Form* from the menu of options on this page.

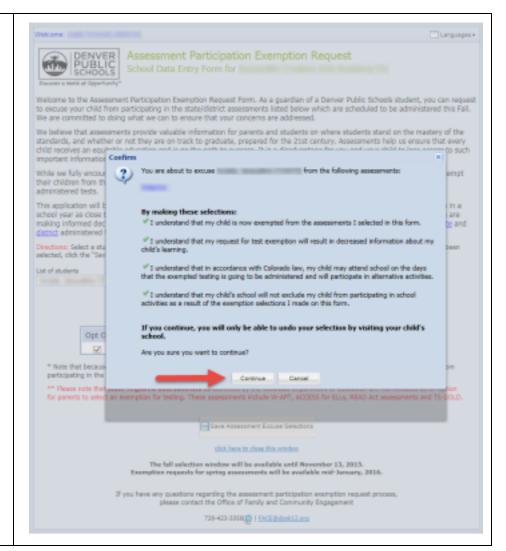


4. Select a student from the drop down menu. Once a student is selected, a list of available assessments is displayed. Select the assessment(s) and click the **Save Assessment Excuse Selection** button.





5. Confirm selection(s).



Page 3 of 4



6. To send an email confirmation of the selected assessments, complete the form and click **Send Confirmation Email**.

Click the Complete an

Assessment Excuse Form for
another child button to continue
or click here to close this
window link to close the window
and return to the Parent Portal.

